## Kodu Makerspace Learn to make your own games!

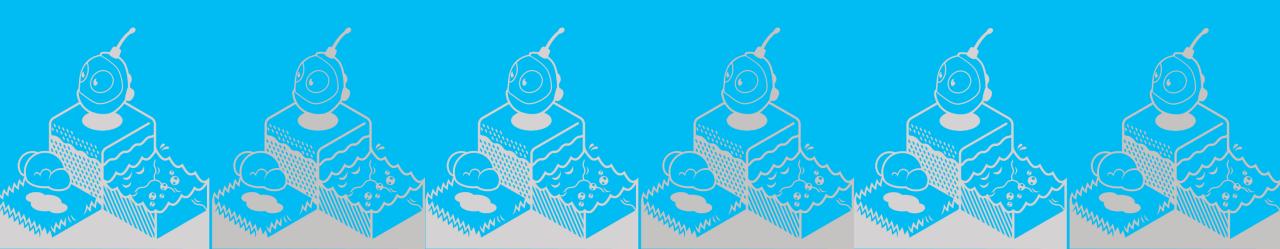
Lesson 8





### Questions we'll answer:

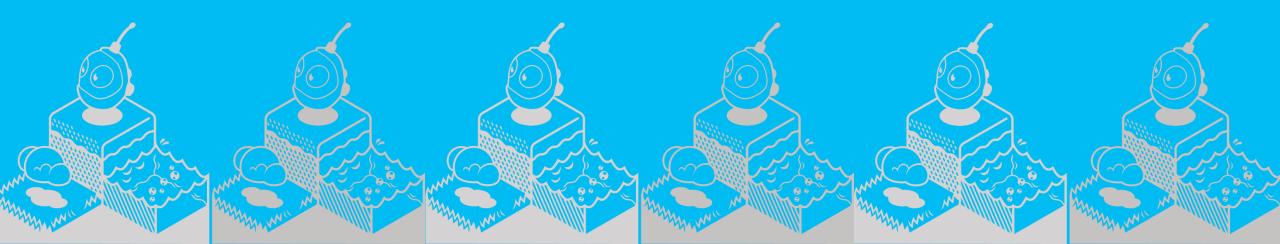
- What is important to remember when looking at someone's game in a Gallery Walk?
- What have I learned by creating a game in Kodu?



### Let's look for wows

- Wows: a sincere praise
- We will celebrate accomplishments by looking for **wows**
- in the games created by our peers

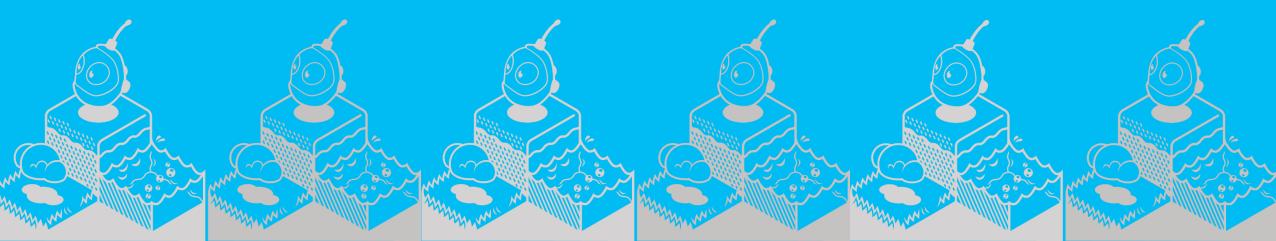




# Gallery Walk flow

- 1. Walk around the room with your partner
- 2. Move around room "clockwise", starting at your workspace
- 3. Look for **wows** on your Gallery Walk
- 4. Play each game for 2 minutes





#### After the Gallery Walk

- What did you like the most about the Gallery Tour?
- What **wows** did you observe?



## Reflection

Characters	<u>.</u>	<u>••</u>	
My characters are interesting			
My characters are the right size			
My characters add to the fun of the game			
Actions	<u>.</u>	<u>.</u>	
My game is fun			
My characters are exciting			
My character actions work			
Directions	<u>.</u>	<u>.</u>	<b>:</b>
My directions are easy to understand			
My directions are complete			
My directions work when they are followed			

# Thank you!

See you next time!



